








The 1064 nm HYBRID laser marker is perfect for applications requiring a great versatility in terms of marking materials at the highest speed, from plastics to metal.



#### **EXTRAORDINARY PEAK POWER**

The Hybrid laser is characterized by its peak power and extremely short pulse duration. Thanks to its high peak power of up to 150,000 W per shot, which is 15 times more powerful than a standard fiber laser at the same energy level, it offers a unique interaction on plastics for high-contrast marking.

#### SHORT PULSE DURATION FOR AN OUTSTANDING QUALITY MARKING

The small diameter of the laser spot is combined with a very short pulse duration of 8ns, 10 times shorter than a standard fiber laser. The quality of the marking is perfect, with no halos or distortion due to heating. It is the ideal solution for applications requiring thin marking and perfect aesthetic results such as the horology and jewelry sectors.


#### **VERSATILITY**


All types of marking finishes are possible thanks to the power range of the HYBRID laser. It is the perfect solution when you have a variety of parts made of different materials from hard metal to soft plastics.







### KEY FEATURES









## More flexibility in your production

This module guarantees you a exact and consistent laser marking without any mechanical adaptation when you change the type of part. It simplifies your integration:

- No need to re-adjust the focal distance, even when you are marking various types of parts with different heights on the same line.
- It offers more flexibility on your production lines, giving the possibility to have parts with a difference of up to 120 mm (4.1 in) height without moving the laser.

Just select the right marking job and you are ready to switch to another product line.

## More quality in all conditions

This module is combined with a distance sensor to make an Autofocus. The laser detects automatically the part surface and adjust the focal distance without any calibration or waiting time:

- Guarantee of optimal marking quality regardless of the flatness of the parts or their shape.
- Constant contrast & depth. Boost your productivity with the fastest solution
- Instant refocusing: Less than 100ms to change focal distance.
- Reduce your marking cycle time.

## More possibilities in complex part shapes

This HYBRID laser marker also manages cylindrical surfaces, angled planes and multilevel surfaces without any head movement:

- Instantaneous marking on complex part with the possibility to mix curved surfaces and angled planes at different heights up to 120 mm (4.1 in) amplitude.
- No character deformation.
- Uniform contrast over the entire engraving area.

# Vision Manager – One solution for marking & reading

This package helps you read codes and texts during the marking process, to ensure the marking has been done properly and keep a 100% traceability of your products:

- High performance: reading camera with lighting, auto-focus system and protective lens.
- Easy set up: You are a few clicks away to complete control of the 1D/2D codes and your text (OCR fonts).
- Quality control of the code visibility (Grade).
- Monitoring of the marking quality by triggering large choice of operations: send status info and history to the PLC, activation of alarms, activate actuators to reject faulty parts.

### SOFTWARE



## Embedded on the Laser

This Fiber laser marker can work independently in a production line and generate all data necessary to your identification without a computer.

This powerful embedded electronic can communicate and centralize information coming from your PLCs and database in real-time, saving you time while increasing your productivity.



# **LASERTRACE**

Lasertrace is a unique software specially designed to create marking files to be loaded in the laser system. It includes a graphic composition to add text, logos and codes like Datamatrix in your marking templates.

You can describe your marking process according to specified rules: the actions (marking blocks) to be carried out, the sequence of execution and the possibility to implement a large choice of transitions (output activations, camera blocks, variables, etc).

## **ACCESSORIES**



## Exhaust system

Laser fume extractors guarantee clean and safe work and working environement.



Rotary device

Rotation system for cylindrical part marking.



eZ Laser

Motorized and autonomous Z-axis for laser marker.



# Mini-inline - Innovative solutions for permanent marking

Gravotech has designed a turnkey marking solution that will fit perfectly on your production lines.

Mini-inline is a Class-1 nozzle to perform marking without designing a costly class-1 casing to secure all the marking process.

Designed for Marking of large industrial parts: This class I solution is fully customizable to fit your parts perfectly.





## **APPLICATIONS**



Foaming effect on plastics



Contrasted marking on plastic without any additives



Annealing on stainless steel



High quality marking on any plastics colors



Coloring of coated material



Surface marking on metals

## **SERVICE & SUPPORT**



Training

Standard or customized training sessions, at your place or online.



**Technical Support** 

Gravotech experts dedicated to support and guide you.



Maintenance

Gravotech has established a dedicated program for each machine type, including cleaning, adjustments, safety checks and more.





# TECHNICAL DATA

#### **HYBRID SERIES**

Model	H10 / H20				
Laser technology	DPSS				
Power	10 W / 20 W				
Peak power	60 kW				
Frequency	10-100 Khz				
Scan speed	Up to 10000 mm/s (393.7 in/s)				
Marking area - Available lenses	F100: 65 x 65 mm ((2.56 x 2.56 in) F160: 110 x 110 mm (4.33 x 4.33 in) F254: 175 x 175 mm (6.89 x 6.89 in) F330: 205 x 205 mm (8.07 x 8.07 in)				
Communication Interfaces (standard)	Ethernet TCP/IP; Terminal block 8I / 8O; Laser Safety Dedicated I/O; RS232; USB				
Fieldbus	PROFINET or ETHERNET IP				
Display	Integrated screen with control panel for: real-time supervision, easy diagnosis, software updates, memory back-up				
Marking Specifications	+60 Gravotech fonts, Possible to convert User & TTF fonts, All formats of barcode and 2D codes, Logos				
Operating temperature	15 - 40°C (59 to 104 F)				
Rated voltage	100 - 240 V AC				
Marking head weight	19.8 kg (43.651 lbs)				
Marking head cable length	All-in-One laser				
Marking head installation direction	All positions				
Laser Safety Classification	Class 4 Laser system, possibility to switch in Class 1 for integration on a station or equipped with Mini Inline module				





web.us@gravotech.com +1 800 843 7637 www.gravotech.us

**GRAVOTECH, INC. (USA HEADQUARTERS)** 2200 Northmont Parkway, Duluth, GA 30096, USA

D	ist	rik	ut	ed	by:
---	-----	-----	----	----	-----

Follow us:









Gravotech - Gravograph